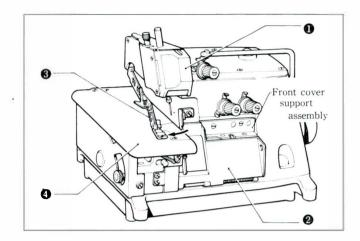
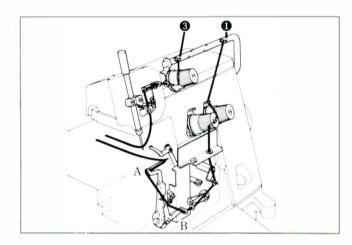
## **Threading**

Before threading, open face plate cover ①, front cover ② and cloth plate ④, turn the pulley until the needle is raised up highest, and then open presser arm ③.

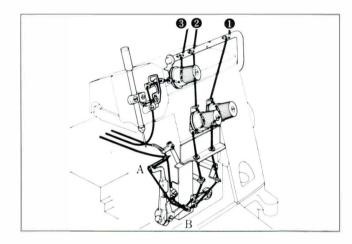


## (1) B511

In case of two threads, pass under looper thread first and then needle thread 3 as shown at right.



In case of three threads, pass under looper thread 1 first, over looper thread 2 second, and finally needle thread 3 as shown at right.



## (2) B531

In case of four threads, pass under looper thread first, over looper thread second, needle thread third and finally needle thread as shown at right.

